





Nightingale's Lounge Catalog features 15 product lines with multiple model options to choose from. Nightingale's Lounge products are:

Tonik 1100	Soda 1700	Helen 925	Dougie 830
Trullo 3000	Mikey 1500	Johnny 1509	Emily 610
Stratford 2000	Danforth II 1220	Stephanie 1410	Will 950
Lakeshore 1300	Rane 901	Joey 1310	

Nightingale's vast array of lounge seating options allows for endless seating configurations whether in a playful open office space or sophisticated waiting area. Our robust textile options allow clients to customize their lounge seating to match with corporate colors and bolster brand identity.

Lounge seating in an office space is an extension of the company. The lounge seating in a waiting area or front foyer of a building sets a tone for the client using the services of this company. It is important that any lounge seating area creates an atmosphere of comfort, creativity, and an overall enjoyable sitting experience for guests and prospective customers to sit and wait.

Nightingale's wide selection of singular and modular lounge seating can transform any commercial office space, be it an open collaboration space or traditional waiting area. Explore this catalog to see how Nightingale can enhance your corporate lounge areas.

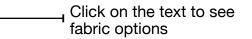
Nightingale's Lifetime Limited Warranty is as follows:

- ·Lifetime Limited: All non-moving metal parts
- ·10 Years: Control mechanisms, gas lifts, casters, urethane parts, and plastic shells
- ·5 Years: Upholstery (including foam)

This warranty is based on normal everyday use within a typical office setting. Please note that natural variations in natural materials are inherent to the material and not considered defects. The warranty does not apply to the matching of colors, grains, or textures of these materials. Any Customer's Own Material (COM) selected by, and used at request of a customer, is not covered. This warranty does not apply to normal wear and tear over the course of ownership, nor does it cover damage caused by misuse, negligence, or accident.

For more information or to place an order:

info@nightingalechairs.com 1 (800) 363–8954



This ain't your grandma's chair. Inspired by a retrochic aesthetic and bold colors, the Tonik is a new twist on a venerable design. Bring good vibes to your office.

Quality never goes out of style. All components of Nightingale chairs are made and tooled in North America. Some may call it old-fashioned, but we call it a commitment to excellence.



Swivel-Tilt Mechanism

With pneumatic height adjustment, single position tilt lock and tension control. (1100)

Base

5-prong polished aluminum base with clear lacquer finish to maintain bright appearance. (1100)

Fully Upholstered

Fully upholstered arm chair.

Frame

Contoured molded plywood shell and seat for strength and support.

Optional Legs

Steel tubular frame with rear angled legs for stability with chrome finish for durability. (1101)



Cover Cloth | Cyan

Tonik 1101
Timeless | Butterscotch





The Soda is a timeless armchair design that celebrates Nightingale's history of design and creativity. Its bright colors and unique shape will take your conference, waiting, or guest space from drowsy to rousing!



Soda 1701
Propensity | Cloud 9



Soda 1700 Ace | Bisque

Swivel-Tilt Mechanism

With pneumatic height adjustment, single position tilt lock and tension control. (1700)

Base

5-prong polished aluminum base with clear lacquer finish to maintain bright appearance. (1700)

Fully Upholstered

Fully upholstered arm chair.

Lumbar Support

Contoured molded plywood shell and seat for stength and support.

Foam Support

High-density, high-resiliency foam for support and durability.

Casters

2" dual mag wheel carpet casters. (1700)

Optional Legs

Steel tubular frame with rear angled legs for stability with chrome finish for durability. (1701)

Ideal for collaboration and impromptu meetings, the Helen fuels startup culture by fostering spontaneous, natural interactions. Inspired by W.R. Breen's eldest granddaughter, the Helen is bright and optimistic, with a curved seat that mirrors the smile of its namesake. Its comfortable foam seat and bright colors make it the perfect seat for engaging with others, whether briefly or for extended periods.



Legs

Polished aluminum legs for an elegant finished look.

Fully Upholstered

Fully upholstered seat and back.

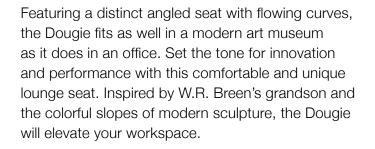


Helen 925 Cinch | Honest

Helen 925

Theory | Peacock

Variant | Barn Red





Legs

Polished aluminum legs for an elegant finished look.

Seat

Unique waterfall seat design for comfort and support.

Fully Upholstered

Fully upholstered seat and back.

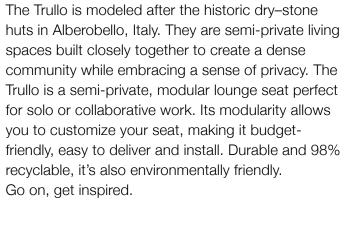


Dougie 830-GANG
Fuse | Saffron, Pimento



Dougle 830

Vox | Limelight





Trullo 3001-EL-RH Princess | Dark Rum, Charcoal

Seat and Back

Designed with thick, dual-panels that are fully upholstered to help you filter unwanted ambience.

Electric Outlets

Optional power outlet and dual USB ports so you'll never run out of battery.

Stylish Tapered Legs

Sturdy aluminum legs, coated with silver proxy and plastic glides.

Modular Construction

Parts that snap and lock into place – no tools required. Easy to move, assemble, and replace promoting longevity of use.



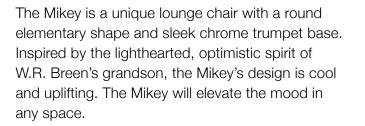
Trullo 3002 Cadence | Pebble Cavo | Smoke

Trullo 3001-DT, 3002-DT

Princess | Marine, Cashew



Trullo 3003 Canter | Storm





your floor.

Seat and Back

High-density, high-resiliency seat and back foam for added comfort and support.

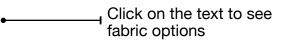
Sleek Chrome Base

4-prong aluminum chrome base with plastic glides to protect





Mikey 1500-04 Origin | Bayou



Bring a sense of play to your office with the Johnny. Designed by W.R. Breen and inspired by his grandson, the Johnny captures his quiet confidence and love of clean design. Upholstered in playful colors and padded with high-density foam for maximum comfort, the Johnny is perfect for guest seating, individual contemplation or group work.



Seat and Back

High-density, high-resiliency seat and back foam for added comfort and support.

Sleek Chrome Base

4-prong aluminum chrome base with plastic glides to protect your floor.





Theory | Slate





Seat and Back

High-density, high-resiliency seat and back foam for added comfort and support.

Mechanism

Pneumatic adjustment mechanism with auto-return feature and single-position lock.

Base

Molded nylon black base.





Emily 610
Foundation | Bluestone

Emily 611

Princess | Limone

Just as confidence can make a huge difference in the way you're perceived, comfort can make a huge impact on your effectiveness at work. The Stratford is the perfect blend of business and pleasure. While its ergonomic curves and sleek upholstery, and swivel mechanism give it the performance of an executive chair, its relaxed shape is perfect for reading books or files. You can even kick your feet up. Go on, no one's judging.



Stratford 2001-DT Felt Melange | Acre, Bluff

Integrated Head Rest

Full upholstered head rest for optimal neck support. Added side panels are perfect for privacy and for power-napping.

Stay Comfortable

High-density, high-resiliency seat and back foam for added comfort and support.

Sleek Chrome Base

4-prong aluminum chrome frame with plastic glides to protect your floor.

Extendable Comfort

Complete the look with our fully upholstered ottoman.



Stratford 2011
Propensity | Penny

Stratford 2001

Cashmere II | Fennel





Danforth 1221-RD-CH Fuse | Ginger

The Danforth II is no ordinary lounge seat—it's ecological, essential, and tailored to fit in small or large spaces. The Danforth II's modular form is easily transported, assembled, and reconfigured. Modularity also makes it versatile and economical: one chair, so many options!

Modular Construction

Easily replaceable components and quickly assembled modular construction.

Designed for Comfort

High-density, high-resiliency foam for durability and comfort.

Stay Charged

With optional electrical and USB port.

Extra Flare

Polished aluminum square legs standard.

Optional Arms

The Danforth II is available with Straight, Rolled, or Modern Flaired arms to match its environment.



Danforth 1222-MF-CH Mingle | Fog

Danforth 1223-RD-CH Bangle | Baltic



The Stephanie is a modular seating system that can be used alone or combined for a collaborative setting. Ideal for organizations that require multiconfiguration in their office space or perfect as a lounge piece, the Stephanie will facilitate individual or social work. Inspired by W.R. Breen's granddaughter, Stephanie is a lightweight lounge system that celebrates her bright personality and flair for teamwork.



Seat and Back

High-density, high-resiliency seat and back foam for comfort and support.

Fully Upholstered

Fully upholstered seat and back. Available in two-tone upholstery.

Legs

Polished aluminum legs for elegant finished look.



Stephanie 1410 Variant | Chocolate



Stephanie 1410, 1401

Princess | Buckskin, Black



Click on the text to see fabric options

Inspired by W.R. Breen's eldest grandson's professional and studious nature, the Will is a sensible and cultivated modular armchair. With balanced proportions and a clean, tailored finish, the Will is an elegant lounge seat that will complement small and large spaces.



Will 950 Guild | London

Fully Upholstered

Fully upholstered, modular wood frame for strength and durability.

Legs

Standard satin aluminum legs.



Will 950-EL-RH Fuse | Morel

The lakeshore's strong silhouette makes a bold statement in any room. Ideal for high—end corporate reception and waiting areas – this chair will impress any visitor or client. Available as a single, double, or triple seater, the Lakeshore will elevate overall aesthetics while commanding the space. The Lakeshore is the perfect seat for receiving your finest clients and visitors. Guests will appreciate the Lakeshore's high—density foam and contemporary, clean design. This upscale lounge piece will set the right tone for your corporate environment.



Seat and Back

High-density, high-resiliency seat and back foam for comfort and support.

Base Frame

Steel tubular construction for structural integrity and attractive design.

Fully Upholstered

Fully upholstered, modular frame for strength and durability.

Lakeshore 1301 Canter | Night

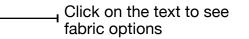


Lakeshore 1302 Princess | English Saddle

Lakeshore 1301, 1303

Princess | Caribbean

Lakeshore 1303 Sublime | Topaz



The Rane sets the stage for creative thinking and an open work environment. Its modular design allows for endless configurations that will transform your office. Whether used for lounging or informal meetings, the Rane is an eye-catching seat that will encourage you to think outside the box.



Fully Upholstered

Fully upholstered, modular frame for strength and durability.

Adjustable Backrest

Innovative adjustable backrest offers the flexibility to easily create unique and personalized configurations. (901)

Rane 902 Canter | Maize

1



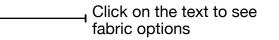
Rane 900 Moguls | Birch



Rane 901 Via | Khaki



received.



The Joey is a modular lounge chair that gives your creativity room to stretch. Its geometric shape allows for endless configurations to fit your unique office requirements. Inspired by W.R. Breen's youngest grandson, the Joey is flexible, energizing, and facilitates for social interaction.



Moguls | Birch

Joey 1310, 1312

Fuse | Carmine

Modular Design

Modular, armless lounge bench with unique geometric shape.

Fully Upholstered

Fully upholstered seat for comfort.

Base Frame

Tapered with high-impact, silver epoxy powder coat paint, electro-statically applied for corrosion resistance.



ISO 14001 & ISO 9001 CERTIFIED TB117-2013 COMPLIANT

Made in a 100% waste free manufacturing facility.









DIMENSIONS DISCLAIMER

Dimensions are subject to change without notice. Dimensions may have a variance of up to 0.5". Contact Nightingale if more precise measurements are needed.

TEXTILE DISCLAIMER

Nightingale only upholsters with top quality materials.

Nightingale recommends ordering product samples at **www.nightingalechairs.com/textiles** before final purchase to get a more accurate representation of color. However, due to slight variations in dye lots, there can be slight color variations to received product.

Nightingale has made every effort to represent the colors and textures of these textiles, vinyls and leathers as accurately as possible. However, we cannot guarantee 100% accuracy, due to variations that occur in the printing process.

